Don't Let the Pigeon Drive the Bus!








Table of Contents



Perfect Party for a Pigeon	4
Let's Draw the Pigeon!	5-7
Let's Make Pigeon and Duckling Finger Puppets!	8-9
What Would YOU Tell the Pigeon?	10
What Do YOU Want to Drive?	11
The Pigeon Wants a Maze!	12
Coloring Pages!	13–15
Spot the Differences!	16
Pigeon Party Name Tags!	17
Match the Pigeon Pose!	18
It's a Pigeon Party! Event Poster.	19
Answer Key	20
More Mo!	21







Perfect Party for a Pigeon



Use these party planning ideas for your **Pigeon celebration!**

Serve Snacks!

Pigeon's favorite foods include hot dogs and cookies. Create a hot dog bar with several condiments to choose from, or consider making mini hot dogs in the form of pigs in a blanket.

For dessert, plan to serve cookies or blue frosted cupcakes.

▶ Have a Puppet Show!

After the children make the finger puppets on pages 8 and 9, have them write a script and perform a puppet show! Having the audience in front of a couch and the puppeteers behind it makes a great puppet theater.

Duck, Duck, Pigeon

Remember Duck, Duck, Goose? This is Duck, Duck, Pigeon!

HOW TO PLAY:

All of the children except one sit in a circle facing one another. The remaining person goes around the circle, tapping each child gently on the head and saying "Duck."

When the tapper says "Pigeon," the child whose head was just touched jumps up and chases the tapper around the circle.

If the tapper can get all the way back to the pigeon's spot without getting tagged by the pigeon, the pigeon becomes the new tapper and the game continues. But if the pigeon catches the tapper, the tapper continues his or her walk around the circle for a new round.

> Pass the Birthday Present

YOU'LL NEED:

- A prize
- A box
- Wrapping or tissue paper
- Music

TIP: Before you begin, place the prize in a box and wrap the box in several layers of paper.

HOW TO PLAY:

Sit all the children in a circle and start the music. Have the children pass the present around until the music stops. Whoever is holding the present at this point must tear off a layer of paper. Repeat the process until all layers of paper are removed. Whichever child removes the final layer of paper gets the prize!

→ Pigeon Says

HOW TO PLAY:

A fun take on the game Simon Says! Choose a leader to act as "Pigeon." He or she will call out a series of commands the children must follow. The children must do any commandment that begins with "Pigeon says." But if a child performs a task that doesn't begin with "Pigeon says," he or she is out of the game! Continue until you have one player left.





Let's Draw the Pigeon!





Start with a big letter "O". (It appears in words like "Mo"!)



Now, draw a smaller letter "O" inside of it.

(You've drawn a doughnut!)



Next, you have a choice between two letters — "M" or "W" — but draw the letter on its side.

(You made a beak!)



We're going to place the eye next, which is the most important part of the drawing, because the eye shows how the character is feeling. Make sure to darken it in.

> (You always look at the darkest part of a drawing first!)



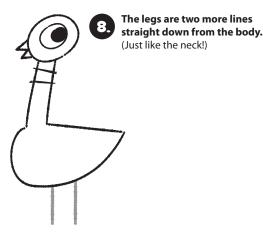
Draw two lines going straight down for the neck.




Next, draw two lines across the neck for the collar.



The body is a circ-angle, a triangle and a circle combined. (It kind of looks like an ice cream cone that's fallen over.)



Almost done! Draw the letter "V" three times. The first two are upside down for the feet. The third is on its side in the body for the wing.



FINISHED!



Great job! That's an awesome Pigeon!

Once you've gotten the basic drawing down, mix it up. Move his beak, his wings, his eye, and his legs to create lots of different poses and emotions!





Practice Drawing the Pigeon



Use the guide on the left to draw your first pigeon, then draw the next one by yourself on the right!

40)	↑ HEAD
	NECK
	Î.
	ВОРУ
	LEGS -



Practice Drawing the Pigeon



1
HEAD
1
NECK
Î
•
Ī
ВОДУ
<u>*</u>
I LEGS
Į.

Let's Make Pigeon and Duckling Finger Puppets!

Just follow these simple steps. You will need:



CRAYONS

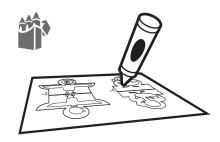


SCISSORS




TAPE

Color the puppets on the next page.




Cut along the dashed lines to cut out the puppets.



Fold each puppet in half along the black solid line.



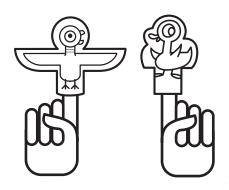
Cut along the dotted lines.



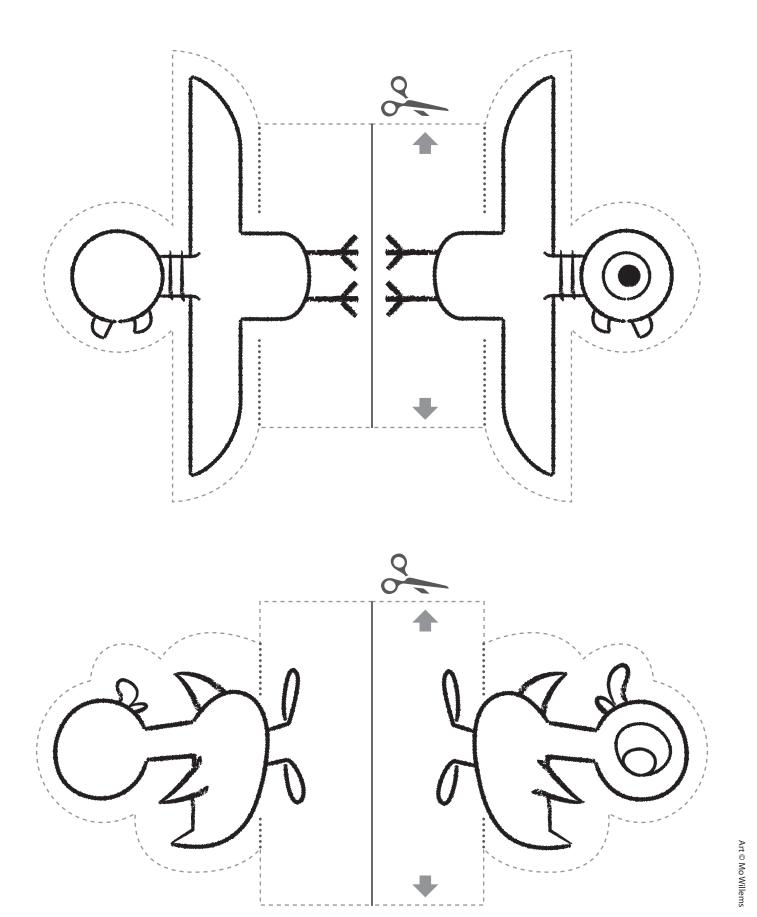
Roll the bottom into a tube so that the arrows touch; then, tape it together. It should be a little bit bigger than your finger.



Yay! You just made finger puppets!



10 YEARS



10 YEARS and still asking!

What Would YOU Tell the Pigeon?



What is the one thing the Pigeon wants more than **ANYTHING** else? To drive the bus, of course!

What would you say if Pigeon asked you if he could drive the bus? Draw yourself and your response below!



What Do YOU Want to Drive?



The Pigeon wants to drive the bus, but what do **YOU** want to drive? Draw it in the space below!


10



The Pigeon Wants a Mazel




Help Pigeon grab a hot dog, a bunny, a friend, and a puppy on his way to the bus!






Coloring Page!








REPRODUCIBLE ACTIVITY SHEET



Coloring Page!







Coloring Page!










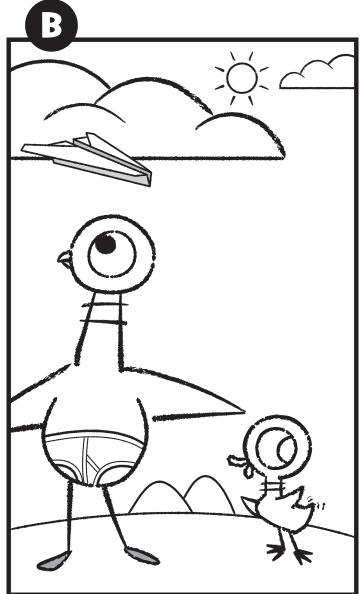


Spot the Differences!



Pictures **A** and **B** are almost the same. Circle the 10 differences in picture **B**.












Pigeon Party Name Tags!




Have the children cut out, color, and write their names on the name tags. Use tape to attach the name tags to each child's shirt.


















Match the Pigeon Pose!



Draw a line to connect the matching Pigeon poses below.


























It's a Pigeon Party!

I have dreams, you know!

Don't
Let the
Pigeon
Drive
the
Bus!

words and pictures by mo willens



Place:

Date:

Time:






Answer Key


Like I need the answers!




The Pigeon Wants a Mazel Page 12



Spot the Differences! PAGE 16



Match the Pigeon Posel page 18





Mo Willems, a number one *New York Times* best-selling author and illustrator, has been awarded a Caldecott Honor on three occasions (for *Don't Let the Pigeon Drive the Bus!*, *Knuffle Bunny: A Cautionary Tale*, and *Knuffle Bunny Too: A Case of Mistaken Identity*). *Don't Let the Pigeon Drive the Bus!* was also an inaugural inductee into the Indies Choice Picture Book Hall of Fame. And his celebrated Elephant & Piggie early reader series has been awarded two Theodor Seuss Geisel Medals (for *There Is a Bird on Your Head!* and *Are You Ready to Play Outside?*) and three Geisel Honors (for *We Are in a Book!*, *I Broke My Trunk!*, and *Let's Go for a Drive!*). Other favorites include *The Duckling Gets a Cookie!?* and *Leonardo*, the *Terrible Monster*.



Don't Let the Pigeon Drive the Bus! 978-0-7868-1988-1 \$15.99



The Pigeon Finds a Hot Dog! 978-0-7868-1869-3 \$15.99



Don't Let the Pigeon Stay Up Late! 978-0-7868-3746-5 \$15.99



The Pigeon Wants a Puppy! 978-1-4231-0960-0 \$15.99



The Duckling Gets a Cookie!? 978-0-7868-5128-9 \$15.99



The Pigeon Has Feelings, Too! 978-0-7868-3650-5 \$6.99



The Pigeon Loves Things That Go! 978-0-7868-3651-2 \$6.99



¡No dejes que la Paloma conduzca el autobús! 978-1-4231-4052-8 \$7.99



¡La Paloma encuentra un perro caliente! 978-1-4231-4051-1 \$7.99



Don't Let the Pigeon Finish this Activity Book! 978-1-4231-3310-0 \$19.99



Don't Let the Pigeon Drive the Bus! (Big Book Edition) 978-0-7868-4514-1 \$19.99



It's a Busload of Pigeon Books! 978-1-4231-7589-6 \$24.99



Don't Let the Pigeon Run This App! 978-1-4231-6158-5 \$5.99



My Friend Is Sad 978-1-4231-0297-7 \$8.99



Today I Will Fly! 978-1-4231-0295-3



I Am Invited to a Party! 978-1-4231-0687-6 \$8.99



There Is a Bird on Your Head! 978-1-4231-0686-9 \$8.99



I Love My New Toy! 978-1-4231-0961-7 \$8.99



I Will Surprise My Friend! 978-1-4231-0962-4 \$8.99




Are You Ready to Play Outside? 978-1-4231-1347-8 \$8.99



Watch Me Throw the Ball! 978-1-4231-1348-5 \$8.99



978-1-4231-1410-9 \$8.99



Pigs Make Me Sneeze! 978-1-4231-1411-6 \$8.99



I Am Going! 978-14231-1990-6 \$8.99



Can I Play Too? 978-1-4231-1991-3 \$8.99



We Are in a Book! 978-1-4231-3308-7 \$8.99



1 Broke My Trunk! 978-1-4231-3309-4 \$8.99




Should I Share My Ice Cream? 978-1-4231-4343-7



Happy Pig Day! 978-1-4231-4342-0 \$8.99



Listen to My Trumpet! 978-1-4231-5404-4 **\$8.99**



Let's Go for a Drive! 978-1-4231-6482-1 \$8.99



Naked Mole Rat Gets Dressed 978-1-4231-1437-6 \$16.99



City Dog, Country Frog Written by Mo Willems Illustrated by Jon J Muth 978-1-4231-0300-4 \$17.99



Knuffle Bunny: A Cautionary Tale 978-0-7868-1870-9 \$16.99



El Conejito Knuffle: Un Cuento Aleccionador 978-1-4231-0567-1 \$7.99



Knuffle Bunny Too: A Case of Mistaken Identity 978-1-4231-0299-1 \$16.99



Knuffle Bunny: A Cautionary Tale Special Edition 978-1-4231-4449-6 \$19.99



Leonardo, the Terrible Monster 978-0-7868-5294-9 \$16.99



Edwina, the Dinosau Who Didn't Know Sho Was Extinct 978-0-7868-3748-9 \$16.99



Time to Pee! 978-0-7868-1868-6 \$14.99



\$15.99

TiME to

